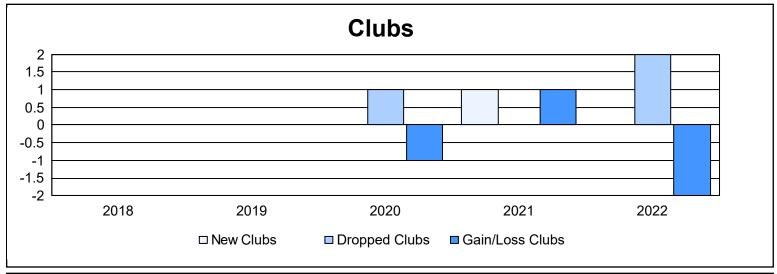
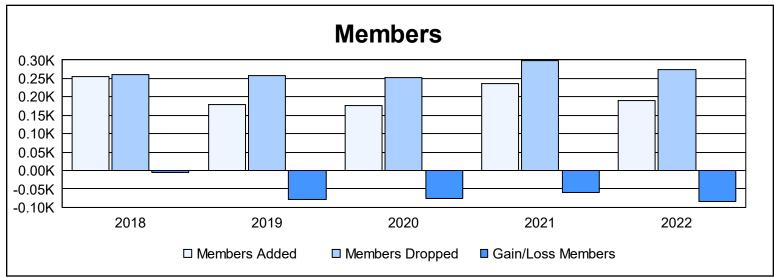
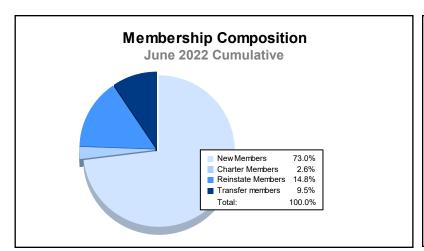
District 21 S

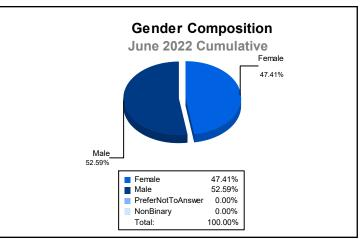
As of June 2022 Cumulative

Year	New Clubs	Dropped Clubs	Gain/ Loss Clubs	New Members	Charter Members	Reinstate Members	Transfer Members	Total Member Added	Total Members Dropped	Gain/ Loss Members
2017-2018	0	0	0	191	3	18	43	255	260	-5
2018-2019	0	0	0	130	1	21	27	179	259	-80
2019-2020	0	1	-1	134	6	20	17	177	253	-76
2020-2021	1	0	1	143	52	32	10	237	298	-61
2021-2022	0	2	-2	138	5	28	18	189	273	-84
Average	0	1	0	147	13	24	23	207	269	-61









MBR0065 Page 2 of 2 3/8/2023 9:28:39AM